

20 GEAR DRIVE, PLYMOUTH INDUSTRIAL PARK, TERRYVILLE, CT 06786 TEL: (860) 585-1254 FAX: (860) 584-1973 http://www.amci.com

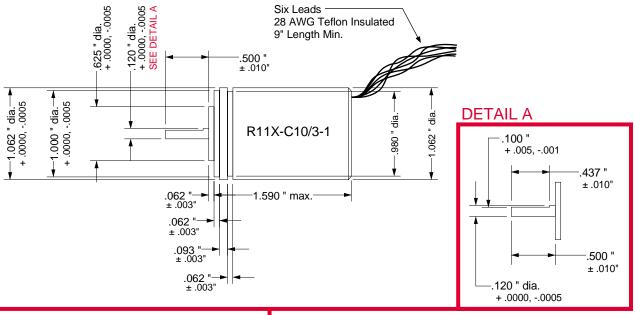
R11X-C10/3-1 Specification Sheet

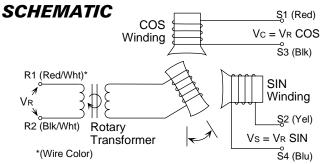
SHEET # 940-2T320

DESCRIPTION

Designed for reliable operation, the R11X-C10/3-1 can be used in a wide range of applications. Use this resolver for space critical applications where environmental sealing is not needed. The resolver provides absolute position sensing of the input shaft and being that the signals are ratiometric, any changes in the resolvers characteristics, such as those caused by aging, frequency, voltage or a change in temperature are ignored. Due to the small shaft size a flexible coupler must be used when connecting the resolver to your machinery. Note that this resolver is not directly compatible with most AMCI electronics. It is designed to be used with products from Namco/C&A or ElectroCam.

DIMENSIONAL DRAWING





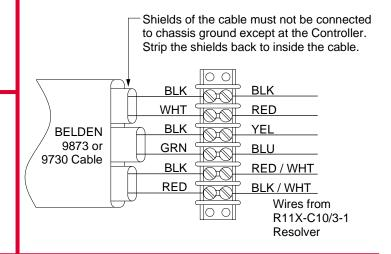
SPECIFICATIONS

Input Voltage: 6.0 V
Input Freq: 1000 Hz
Primary: Rotor
Input Current: 17.0 mA Max.
Output Voltage: 2.7 V Nom.
Trans. Ratio: 0.45 ± 5%

Accuracy: 3 min. (max. error) NEMA Rating: NEMA 1

Sample Installation

The picture below shows how to connect a R11X-C10/3-1 to AMCI's standard cable.



LEADERS IN ADVANCED CONTROL PRODUCTS